

ICICI Prudential

Credit Risk Fund



What are Credit Risk Funds?





This category of schemes invest predominantly in AA and below rated corporate bonds which have the potential for credit rating upgrades, creating opportunities for possible capital appreciation in the Scheme

Portfolio allocation of Credit Risk Funds

Particulars	Allocation (% of Corpus)
Exposure to AA & Equivalent or below rating	65 -100%
Other Instruments	0-35%

How big is the Market for Credit Funds?





Around
18,000
companies rated
by CRISIL &
ICRA

Around
1,000
companies
rated in A and
above category

ICICI Prudential Credit Risk Fund has invested in around 120 such opportunities

Significant scope for Mutual Fund industry in Credit space..

Currently
approx. 500
companies
tapped by MFs

Half of the universe remains untapped..

How Credit Risk Funds make return?





Credit Risk Funds

Return on Interest(ROI)/ Accrual Income

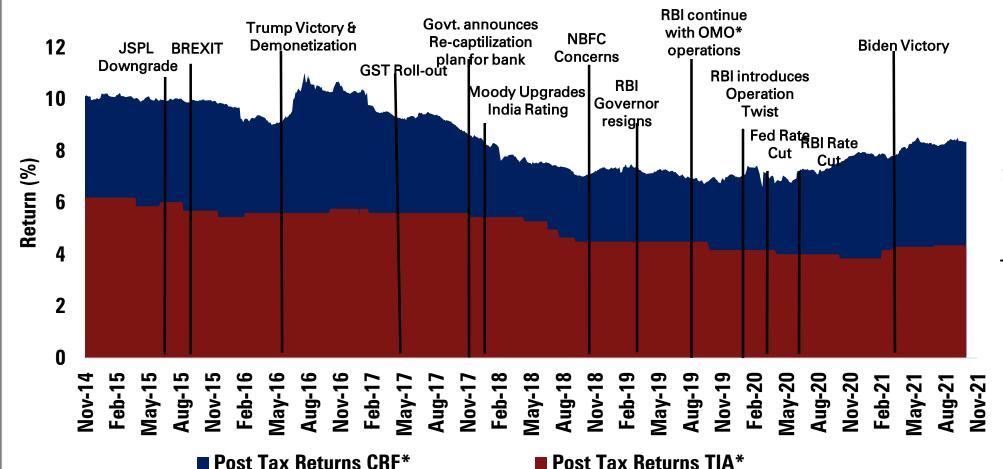
Invested time period

Credit Risk Funds – Pure Accrual Play





Three-year Post Tax rolling returns (%)



Credit risk fund creates return by accrual income and by investing with the right time horizon. The focus is not on event specific returns

Past performance is no guarantee of future returns. In view of the different nature of the tax benefits, each investor is advised to consult with his or her own tax consultant with respect to specific tax implication arising out of their participation in schemes.

^{*}CRF – Credit Risk Fund (returns taken for ICICI Prudential Credit Risk Fund), TIA – Traditional Investment Avenue, OMO- Open Market Operations, Data source: MFI Explorer, Dataas on 30 Nov 2021

How is it different from Duration Fund?





Duration Fund	Credit Risk Fund
Returns generated mainly by capital appreciation	Returns generated by Accrual income
Plays on interest rate movement	Plays on accrual income
Macro event specific impact is high	Macro event specific impact is low
Good for Tactical Allocation	Can be recommended across market cycles

Importance of Risk Adjusted Returns in Credit Risk Fund Category





Credit Selection Process

Credit Management

Liquidity Management

Concentration Management

Duration Management



So, why ICICI Prudential Credit Risk Fund Now?







Valuations are reasonable



Industry Flows are moderate



Narrative associated with category is cautious

Why ICICI Prudential Credit Risk Fund?





Investment Philosophy

Robust Investment Process

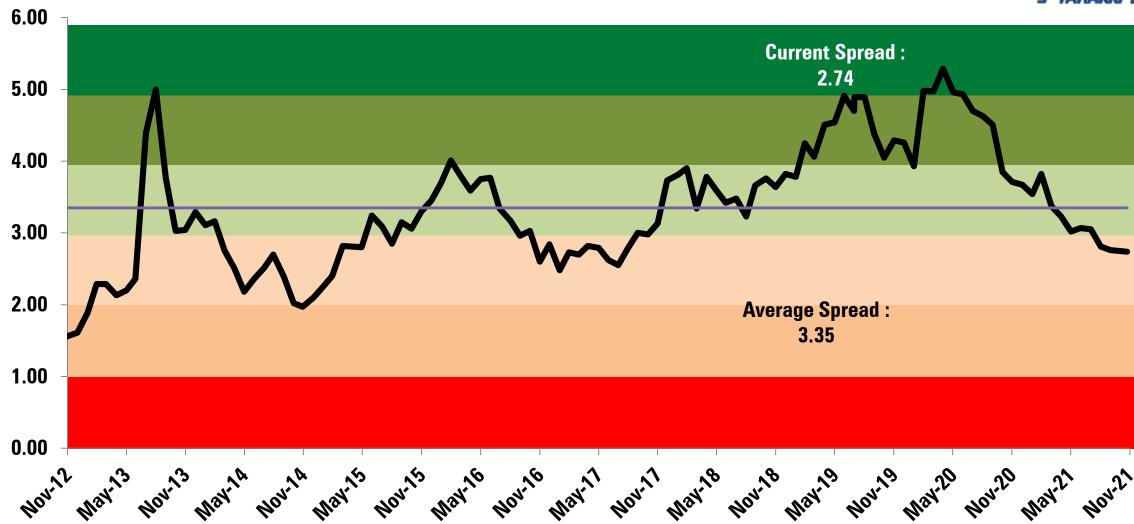
Strong Credit Selection Process

Process

Better Risk Adjusted Returns

ICICI Prudential Credit Risk Fund – YTM Spread Over Repo (









Investment Philosophy





01

Safety

Liquidity

02

03

Returns

The investment team seeks to achieve Safety, Liquidity and Returns (SLR) in order of priority for managing variety of our fixed income schemes.

Focus on Security Selection





Past track record of the company

Asset Quality

Assessment of Management Risk & Business Risk



Cash Flows

Credit Due Diligence

COMPANY SHORTLISTED FOR INVESTMENT

Credit Selection Process





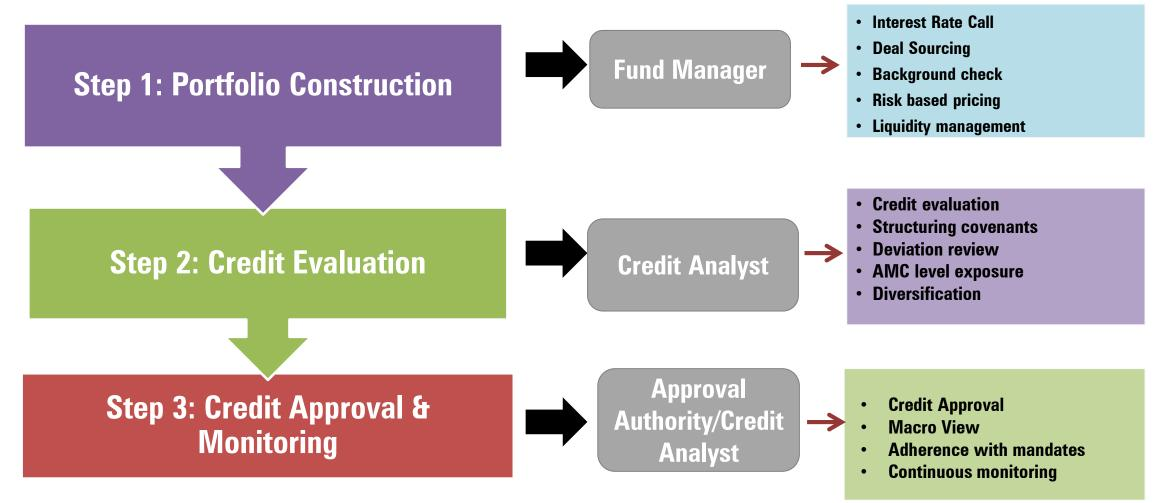


All target credit investment proposal face multiple checks

Strong Credit Selection Process — Our Approach







Strong Credit Selection Process – Test Match Way



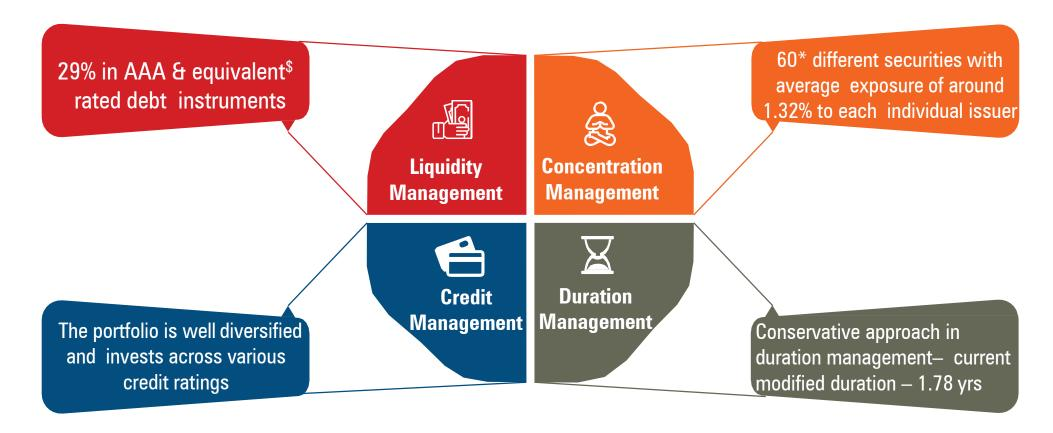




"Our approach is similar to how test cricket is played, selecting only those Credit instruments which we are comfortable of and leaving those where the risk reward is not favourable "

Better Risk Adjusted Returns – Managing Various Risks (





Data as of November 30, 2021. The portfolio of the scheme is subject to changes within the provisions of the Scheme Information Document of the Scheme. Please refer to the SID for investment pattern, strategy and risk factors. The asset allocation and investment strategy will be as per Scheme Information Document. TREPS – Tri Party Repos; *Only includes Corporate Securities, Pass Through Certificates, Units of Real Estate Investment Trust (REITs) and Units of Infrastructure Investment Trusts (InvITs); Excludes Government Securities, TREPS & Net Current Assets, \$ - Includes Government Securities, TREPS & Net Current Assets





<u>Liquidity Management</u> – by carefully analysing the liability side of the portfolio with the below mentioned filters

Concentrated AUM

Scheme AUM contributed by Top 5 Channel partners & Top 5 Investors

Time Sensitive AUM

% of AUM outside exit load

Potentially Vulnerable AUM

Split of AUM between investors having: More than INR 5 Crore AUM, between INR 1 Crore and 5 Crore AUM and less than 1 Crore

Institutional AUM

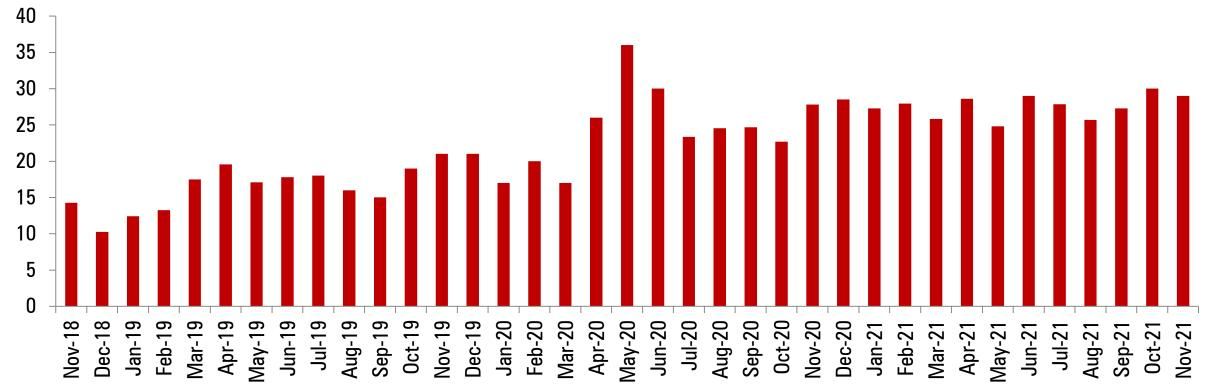
Scheme AUM contributed by institutional investors





Having adequate exposure to high quality papers at all point of time to cater to redemption

AAA& Equivalent ^ (% to AUM)



Data as of November 30, 2021, Source: MFI Explorer. ^ includes Sovereign, Cash, TREPS and Current Assets. The portfolio of the scheme is subject to changes within the provisions of the Scheme Information Document of the Scheme. Please refer to the SID for investment pattern, strategy and risk factors.





Concentration Management – strong checks & balances

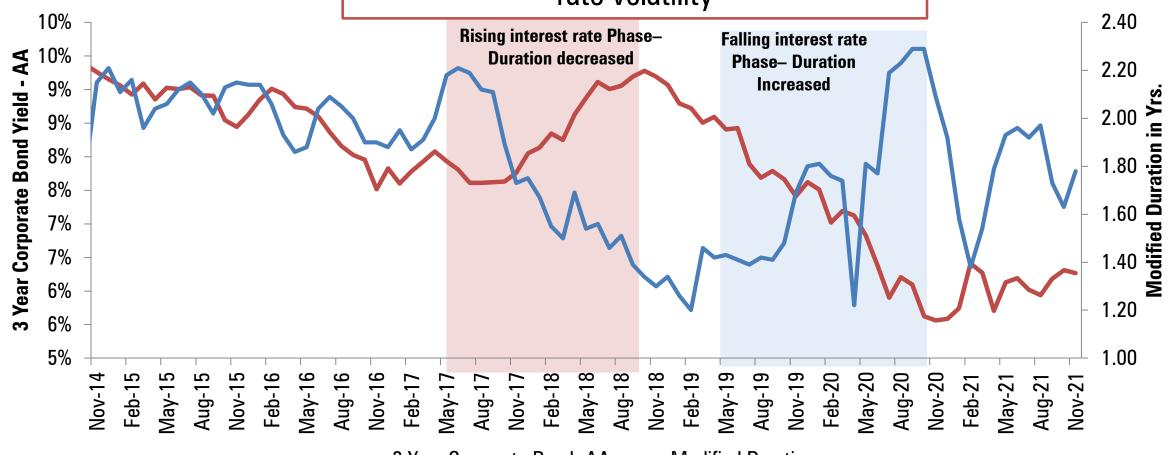
Particulars	Risk Management Strategy
No. of Securities	^ 60
Average Exposure to each securities	1.32%
Top ten holding	29.06%
Number of Instrument with more than 5% exposure	0
Number of Group with more than 10% exposure	1 (Tata Group)
Investor Level concentration limit	INR 50 Crore*
Channel partner Level concentration	Regular monitoring (AUM Ageing, exposure to top 10 distributor & Investor) etc.
Credit Approval	No individual signing authority

*With effect from December 19, 2019, Maximum Investment Amount per investor including existing investment amount (based on Permanent Account Number of first holder) at the time of investment across all folios shall not exceed Rs.50crore. However, the AMC/Mutual Fund may at its discretion accept an amount greater than Rs.50crore, subject to the limits: a) The aggregate AUM of all the investors with more than Rs.50crore does not exceed 12% of the Scheme's AUM, which is declared on the last day of preceding calendar quarter. b) Maximum investment amount per investor across all folios does not exceed 5% of the Scheme's AUM, which is declared on the last day of preceding calendar quarter. Only includes Corporate Securities, Pass Through Certificates, Units of Real Estate Investment Trust (REITs) and Units of Infrastructure Investment Trusts (InvITs); Excludes Government Securities, TREPS & Net Current Assets, The securities mentioned are a part of the scheme's portfolio as on November 30, 2021. The securities mentioned in this document do not constitute any recommendation of the same and ICICI Prudential Mutual Fund may or may not have any future positions in the securities. The information contained herein is solely for private circulation for reading/understanding of registered Advisors/Distributors/ and should not be circulated to investors/prospective investors.









—3 Year Corporate Bond- AA

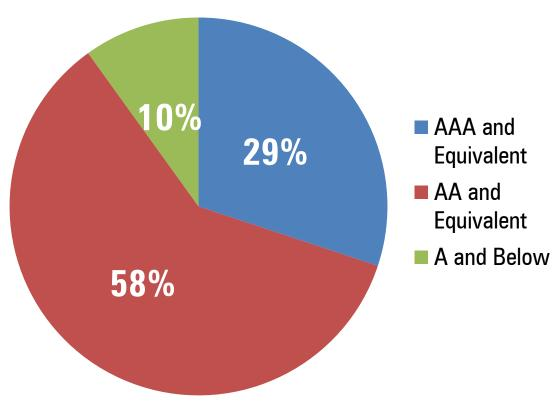
—Modified Duration





Credit Management – Exposure across various credit ratings

Portfolio Quality - % to AUM



Data as of November 30, 2021. Portfolio rating composition pie-chart excludes exposure to REITs/InvITs. Source: MFI Explorer. The portfolio of the scheme is subject to changes within the provisions of the Scheme Information Document of the Scheme. Please refer to the SID for investment pattern, strategy and risk factors.

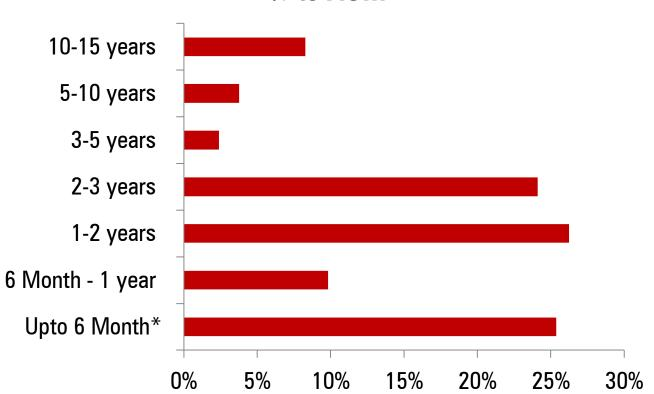






Duration Management – diversified portfolio across various maturity buckets





<u>Laddered Approach (Investment across maturity buckets)</u>:

- Not overexposed to any one segment of yield curve
- Reduces interest rate and reinvestment risks
- Helps in managing liquidity risk
- Investors are able to reinvest a portion regularly

Data as on Nov 30, 2021, * Including other current assets

Better Risk Adjusted Returns – Asset & Liability Focus





Assets (Portfolio Construction)	Liabilities (Investor Concentration & Trend)	
Avoidance of Concentration Risk	Maximum investment limit per investor is Rs.50 crore*	
Independent Credit evaluation process for securities	Having adequate mix of highly liquid securities to meet any unforeseen redemption request	
Independent Investment and risk team to avoid conflicts	Review and monitoring of purchase and redemption in the scheme	
Accrual Focus – to ensure returns are more predictable and consistent	Monitoring ageing of investors for any redemption requests	
Moderate duration to reduce interest rate sensitivity	Monitoring of partner-wise concentration in the scheme	

^{*}With effect from December 19, 2019, Maximum Investment Amount per investor including existing investment amount (based on Permanent Account Number of first holder) at the time of investment across all folios shall not exceed Rs.50 crore. However, the AMC/Mutual Fund may at its discretion accept an amount greater than Rs.50crore, subject to the limits: a) The aggregate AUM of all the investors with more than Rs.50crore does not exceed 12% of the Scheme's AUM, which is declared on the last day of preceding calendar quarter. b) Maximum investment amount per investor across all folios does not exceed 5% of the Scheme's AUM, which is declared on the last day of preceding calendar quarter. The information contained herein is solely for private circulation for reading / understanding of registered Mutual Fund Distributors and should not be circulated to investors/prospective investors.

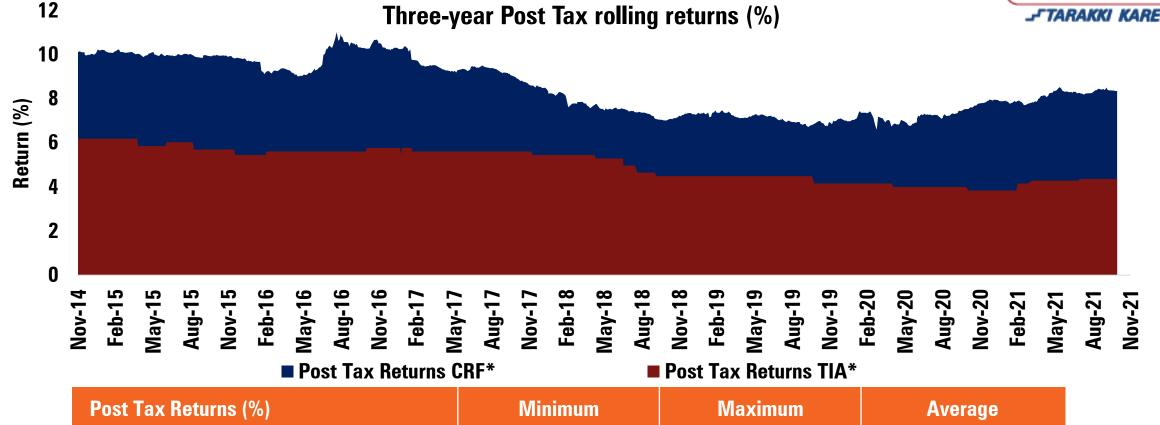


(1) ICICI **Summary of our Credit Risk Fund Management** PRUDENTIAL 33/ **MUTUAL FUND** _rtarakki karein! Risk weighted Credit Consistency Concentration — Sector/ Issuer Risk Traditional investment plus better post Returns Liquidity tax returns Duration **Pure Play Credit Self-Origination** CREDIT Segregation of Risk Support **Rating Migration Signing Authority** Alpha **MANAGE-**Structure Duration Resource Pool **MENT** Timing Entry/ Exit Granularity **Different Capabilities Expertise Exit Load Franchise** Structuring **Investor Concentration** Resolution

Consistent Outperformer v/s Traditional Investment Avenue







Post Tax Returns (%)	Minimum	Maximum	Average
ICICI Prudential Credit Risk Fund	6.6	11.0	8.50
Traditional Investment Avenue	3.9	6.2	5.0

Source: MFI; Data in CAGR % terms; Returns are calculated for the investment period between Dec 1, 2011 and Nov 30, 2018. Returns are post-tax. Data as of November 30, 2021. Traditional Investment Avenue has the highest safety for Principal invested, there is no assurance or guarantee of future performance of ICICI Prudential Credit Risk Fund. Past performance is no guarantee of future returns.

In view of the different nature of the tax benefits, each investor is advised to consult with his or her own tax consultant with respect to specific tax implication arising out of their participation in schemes.

The information contained herein is solely for private circulation for reading / understanding of registered Mutual Fund Distributors and should not be circulated to investors/prospective investors.



^{*}CRF – Credit Risk Fund (returns taken for ICICI Prudential Credit Risk Fund), TIA – Tradition Investment Avenue, OMO- Open Market Operations

Quantitative Indicators





Scheme Statistics		
Closing AUM	Rs. 8,066.20 crore	
Average Maturity	2.51 years	
Modified Duration	1.78 years	
Macaulay Duration	1.89 years	
Yield To Maturity (YTM)	6.74%	

Data as of November 30, 2021; The portfolio of the scheme is subject to changes within the provisions of the Scheme Information Document of the Scheme.

Key Takeaways





- The spread assets (non-AAA Corporate Bond space) provide better carry and margin of safety
- We expect going forward accrual income to form a significant component of the return for bond investors and returns from capital appreciation may take a back seat
- We continue to focus on risk adjusted returns, rather than focusing only on YTMs
- With our credit selection process we have been able to avoid any major credit stress/event on our portfolio
- We continue to remain cognizant of managing liquidity, concentration, credit and duration in our accrual portfolio to provide better risk adjusted returns

Select Instrument Rationale





Corporate Securities	About the issuer	Rating
Adarsh Advisory Services Pvt Ltd. (AASPL)	Secured by pledge of equity shares of JSW Steel Ltd. & JSW Energy Ltd., AASPL is a part of JSW Group.	BWR A(CE)
Prestige Estate Projects Ltd (PEPL)	Prestige group is a leading Bangalore based real estate group with 112 mn. sq. ft. of delivered area since 1986. It is present in residential, commercial, retail, hospitality and services sector within the real estate space.	ICRA A+
Au Small Finance Bank Ltd.	Au Small Finance Bank Ltd. provides various banking services in India. AU has a strong competitive strength in vehicle finance business in Rajasthan, comfortable capitalization supported by capital infusion at periodic intervals and comfortable liquidity position.	CRISIL AA-

The securities mentioned are a part of the scheme's portfolio as on November 30, 2021. The securities mentioned in this document do not constitute any recommendation of the same and ICICI Prudential Mutual Fund may or may not have any future positions in the securities.

The information contained herein is solely for private circulation for reading / understanding of registered Mutual Fund Distributors and should not be circulated to investors/prospective investors.

Select Instrument Rationale





Corporate Securities	About the issuer	Rating
Prism Johnson Ltd. (PJL)	PJL is among the largest cement producers in central India (Satna Cluster). The cement division contributed nearly 80% to its EBITDA over FY15-FY19, followed by the ready mix concrete (RMC) and tiles divisions (about 14%).	FITCH A+
Vedanta Ltd.	Vedanta is a diversified metals, mining, power, and oil-and-gas company. Vedanta is one of the most efficient and lower cost producer of Zinc and Copper globally. Vedanta Ltd. holds 64.92% share in Hindustan Zinc. Hindustan Zinc have a market cap of approx. Rs.134,404 crore (as on Oct 01, 2021), cash rich and high dividend yield company.	CRISIL AA-
ICICI Bank Ltd.	ICICI Bank Limited (IBL) is a private sector bank in India and is promoted by ICICI Ltd.	ICRA AA+
Nuvoco Vistas Corporation Ltd. (NVCL)	NVCL manufactures cement, has a total capacity of 14.1 million tonnes of cement and 7.7 million tonnes of clinker spread across eastern and northern India. It has three integrated cement plants, two grinding units, one blending unit, and readymix concrete business.	CRISIL AA

The securities mentioned are a part of the scheme's portfolio as on November 30, 2021. The securities mentioned in this document do not constitute any recommendation of the same and ICICI Prudential Mutual Fund may or may not have any future positions in the securities.

Scheme Features





Type of Schemes	An open ended debt scheme predominantly investing in AA and below rated corporate bonds
Plans/Options	ICICI Prudential Credit Risk Fund & ICICI Prudential Credit Risk Fund — Direct; Options: Growth & IDCW ^ and re-investment sub-options (with Quarterly, Half Yearly and Annual frequencies)
Minimum Application Amount	Rs. 100 (plus in multiples of Re. 1)
Minimum Additional Application Amount	Rs. 100 (plus in multiples of Re. 1)
Minimum Redemption Amount	Any Amount
Exit Load	10% of units within 1 Year from allotment — Nil. More than 10% of units, within 1 Year — 1% of applicable NAV; More than 1 Year — Nil
Fund Manager	Manish Banthia and Akhil Kakkar are fund managers of the scheme. Manish Banthia has been managing this scheme since Nov 2016 & has 16 years of experience overall. Akhil Kakkar has been managing this scheme since Jun 2017 and has over 14 years of experience.
Benchmark Index	CRISIL Short Term Credit Risk Index
SIP / STP / SWP	Available

[^] IDCW — Income Distribution cum Capital Withdrawal Option. Payment of dividend is subject to availability of distributable surplus and Trustee approval. Pursuant to payment of dividend, the NAV of the scheme falls to the extent of dividend payout. When units are sold and sale price (NAV) is higher than face value of the unit, a portion of sale price that represents realized gains is credited to an Equalization Reserve Account and which can be used to pay dividend. Dividend can be distributed out of investors capital (Equalization Reserve), which is part of sale price that represents realized gains. In case the unit holder has opted for dividend payout option, the minimum amount for dividend payout shall be 100 (net of dividend distribution tax and other statutory levy, if any), else the dividend would be mandatorily reinvested

The information contained herein is solely for private circulation for reading / understanding of registered Mutual Fund Distributors and should not be circulated to investors/prospective investors.

Risk-o-meters





ICICI Prudential Credit Risk Fund is suitable for investors who are seeking*:

- · Medium term savings
- A debt scheme that aims to generate income through investing predominantly in AA and below rated corporate bonds while maintaining the optimum balance of yield, safety and liquidity. A relatively high interest rate risk and relatively high credit risk.

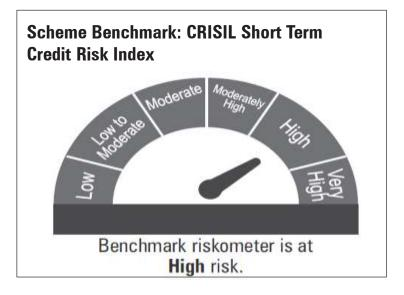
Investors understand that their principal will be at **High** risk

Potential Risk Matrix for the Scheme:

Position in the Matrix:

Potential Risk Class			
Credit Risk→	Relatively Low	Moderate	Relatively High
Interest Rate Risk ↓	(Class A)	(Class B)	(Class C)
Relatively Low (Class I)			
Moderate (Class II)			
Relatively High (Class III)			C-III

Disclaimer: Investors are further requested to note that PRC reflects the maximum risks (i.e., interest rate risk and credit risk) that the scheme can take. Unitholders are requested to note that any permanent change in the positioning of the scheme into a cell resulting in a risk (in terms of credit risk or duration risk) which is higher than the maximum risk specified for the chosen PRC cell, shall be considered as a fundamental attribute change of schemes. Further, in case of any permanent changes in the positioning of the scheme into a cell resulting in a risk (in terms of credit risk or duration risk) which is lower than the maximum risk specified for the chosen PRC cell, the AMC shall inform the unitholders. However, the PRC value of a scheme could change temporarily due to price movements, rating changes, investment actions, etc. Any such temporary change in the PRC cell of a scheme to a higher risk scale for either credit risk or duration risk beyond the maximum risk specified for the chosen PRC cell shall be subject to rebalancing in terms of provisions specified in the SID of the respective schemes.



Please note that the Risk-o-meter(s) specified above will be evaluated and updated on a monthly basis. The above risk-o-meters are as on October 31, 2021. Please refer to https://www.icicipruamc.com/news-and-updates/all-news for more details..

^{*}Investors should consult their financial advisors if in doubt about whether the product is suitable for them.

Disclaimer





Mutual Fund investments are subject to market risks, read all scheme related documents carefully.

All figures and other data given in this document are dated. The same may or may not be relevant at a future date. The AMC takes no responsibility of updating any data/information in this material from time to time. The in- formation shall not be altered in any way, transmitted to, copied or distributed, in part or in whole, to any other person or to the media or reproduced in any form, without prior written consent of ICICI Prudential Asset Management Company Limited. Prospective investors are advised to consult their own legal, tax and financial advisors to determine possible tax, legal and other financial implication or consequence of subscribing to the units of ICICI Prudential Mutual Fund. Data source: Bloomberg, except as mentioned specifically.

Disclaimer: In the preparation of the material contained in this document, ICICI Prudential Asset Management Company Ltd. (the AMC) has used information that is publicly available, including information developed in-house. Some of the material used in the document may have been obtained from members/persons other than the AMC and/or its affiliates and which may have been made available to the AMC and/or to its affiliates. Information gathered and material used in this document is believed to be from reliable sources. The AMC however does not warrant the accuracy, reasonableness and / or completeness of any information. We have included statements / opinions / recommendations in this document, which contain words, or phrases such as "will", "expect", "should", "believe" and similar expressions or variations of such expressions, that are "forward looking statements". Actual results may differ materially from those suggested by the forward looking statements due to risk or uncertainties associated with our expectations with respect to, but not limited to, exposure to market risks, general economic and political conditions in India and other countries globally, which have an impact on our services and / or investments, the monetary and interest policies of India, inflation, deflation, unanticipated turbulence in interest rates, foreign exchange rates, equity prices or other rates or prices etc. ICICI Prudential Asset Management Company Limited (including its affiliates), the Mutual Fund, The Trust and any of its officers, directors, personnel and employees, shall not liable for any loss, damage of any nature, including but not limited to direct, indirect, punitive, special, exemplary, consequential, as also any loss of profit in any way arising from the use of this material in any manner. Further, the information contained herein should not be construed as forecast or promise. The recipient alone shall be fully responsible/are liable for any decision taken on this material